## BMS at ASCO GU 2024 AR LDD Phase 1 Highlights

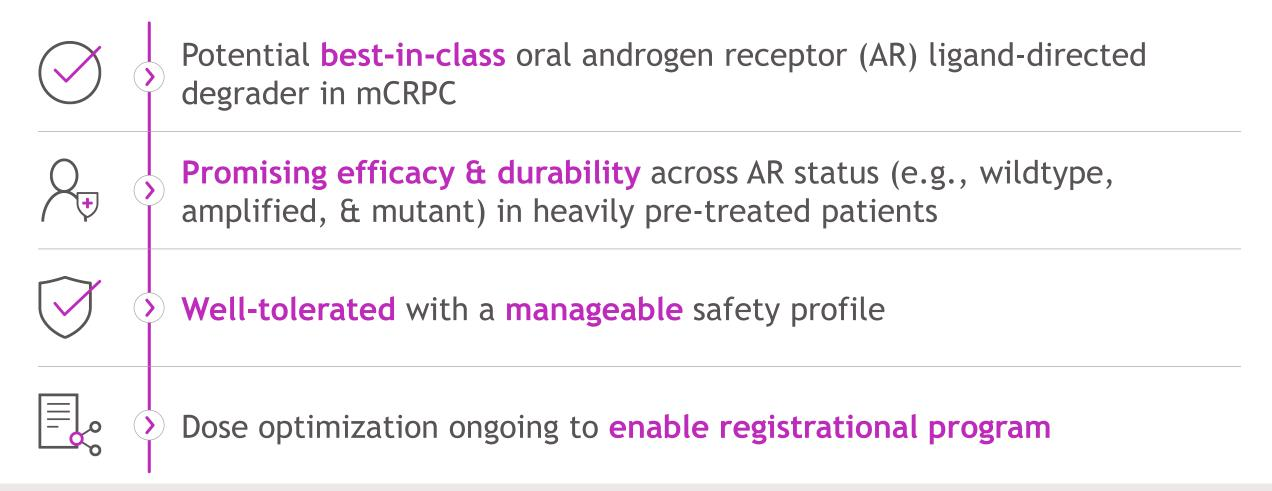
January 25th, 2024



### Forward looking statements

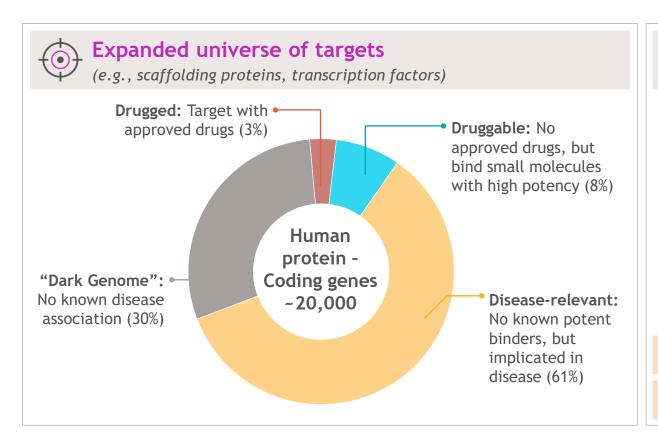
- This presentation (as well as the oral statements made with respect to information contained in this presentation) contains statements about Bristol-Myers Squibb Company's (the "Company") future financial results, plans, business development strategy, anticipated clinical trials, results and regulatory approvals that constitute forward-looking statements for purposes of the safe harbor provisions under the Private Securities Litigation Reform Act of 1995. All statements that are not statements of historical facts are, or may be deemed to be, forward-looking statements. Actual results may differ materially from those expressed in, or implied by, these statements as a result of various factors, including, but not limited to, (i) new laws and regulations, (ii) our ability to obtain, protect and maintain market exclusivity rights and enforce patents and other intellectual property rights, (iii) our ability to achieve expected clinical, regulatory and contractual milestones on expected timelines or at all, (iv) difficulties or delays in the development and commercialization of new products, (v) difficulties or delays in our clinical trials and the manufacturing, distribution and sale of our products, (vi) adverse outcomes in legal or regulatory proceedings, (vi) risks relating to acquisitions, divestitures, alliances, joint ventures and other portfolio actions and (viii) political and financial instability, including changes in general economic conditions. These and other important factors are discussed in the Company's most recent annual report on Form 10-K and quarterly reports on Form 10-Q and current reports on Form 8-K. These documents are available on the U.S. Securities and Exchange Commission's website, on the Company's website or from Bristol-Myers Squibb Investor Relations. No forward-looking statements can be guaranteed.
- In addition, any forward-looking statements and clinical data included herein are presented only as of the date hereof. Except as otherwise required by applicable law, the Company undertakes no obligation to publicly update any of the provided information, whether as a result of new information, future events, changed circumstances or otherwise. This presentation does not constitute a solicitation of a proxy, an offer to purchase or a solicitation of an offer to sell any securities.

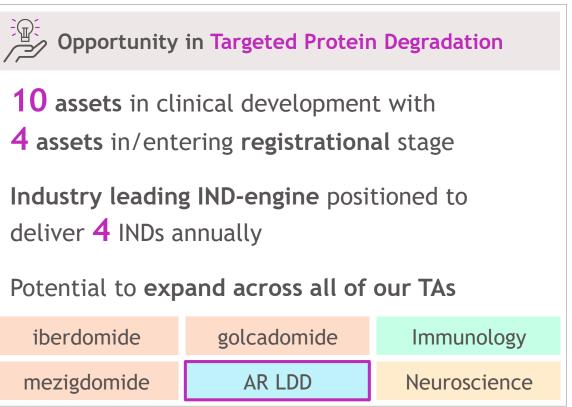
### BMS at ASCO GU 2024 - AR LDD Phase 1 Data Highlights



Continues to validate potential of the targeted protein degradation platform in solid tumors

## AR LDD is the first example in solid tumors with our targeted protein degradation platform





Targeted protein degradation offers the promise of novel targets and clinical differentiation for existing targets

Legend: Oncology Hematology Immunology Neuroscience

## Effective & tolerable treatment options needed in Metastatic Castration Resistant Prostate Cancer (mCRPC)

#### High unmet need remains in prostate cancer:

- Expected U.S. mortality is ~35K¹ men in 2023
- 5-year OS<sup>2</sup> decreases from >97% to ~32.5% in the localized vs. metastatic setting

#### Current SOC - ARPI<sup>2</sup>

- AR is a key driver of prostate cancer and AR-targeted therapies remain current SoC
- Traditional AR antagonists (e.g., enzalutamide) inhibit AR in a reversible manner
- AR inhibition by current SoC is overcome by upregulation of WT or mutation of AR in cancer cells, leading to resistance:
  - AR WT + amplification (~75-80%)<sup>3</sup>
  - AR mutations (~20-25%)<sup>3</sup>
- Post-ARPI progression, limited options for patients (e.g., chemo)

#### AR LDD

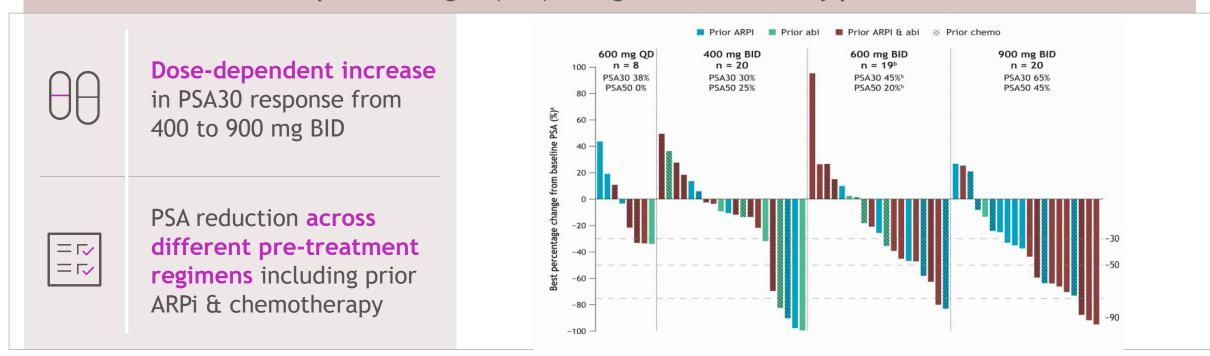
- AR LDD induces irreversible AR degradation in a catalytic manner leading to deeper, more potent AR inhibition with best-in-class potential
- Potentially paradigm-shifting MoA with encouraging clinical activity to overcome resistance mechanisms to ARPI across AR status (WT, amplification & mutations)
- Potential to improve treatment outcomes in the post-ARPI setting

<sup>1.</sup> Source: Decision Resources Group; BMS Internal Analysis 2. Source: SEER 2023; 3. Source: Robinson et al., 2015, Cell 161:1215; Abida et al., 2019, PNAS 116:11428 AR: androgen receptor; AR LDD: Androgen receptor ligand-directed degrader; mPC: metastatic prostate cancer; ARPi: Androgen Receptor Pathway inhibitor



## AR LDD has shown promising PSA reduction in heavily pre-treated patients with mCRPC

#### Prostate Specific Antigen (PSA) change from baseline by prior treatment



#### PSA reduction is associated with improved clinical outcomes (e.g., OS) in mCRPC

Data cutoff: August 21, 2023; aConfirmed PSA by dose include: 600 mg QD, none; 400 mg BID, cPSA30 = 30%, cPSA50 = 25%; 600 mg BID, cPSA30 = 30%, cPSA50 = 10%; 900 mg BID, cPSA30 = 55%, cPSA50 = 35% bOne patient excluded, no postdose PSA collections were taken due to worsening disease. Percentages based on all treated patients (n = 20) Data are taken from local PSA assessments. abi, abiraterone; ARi, androgen receptor inhibitor (enzalutamide, darolutamide); cPSA, confirmed PSA; PSA30/50, PSA decline of ≥ 30/50% from baseline.



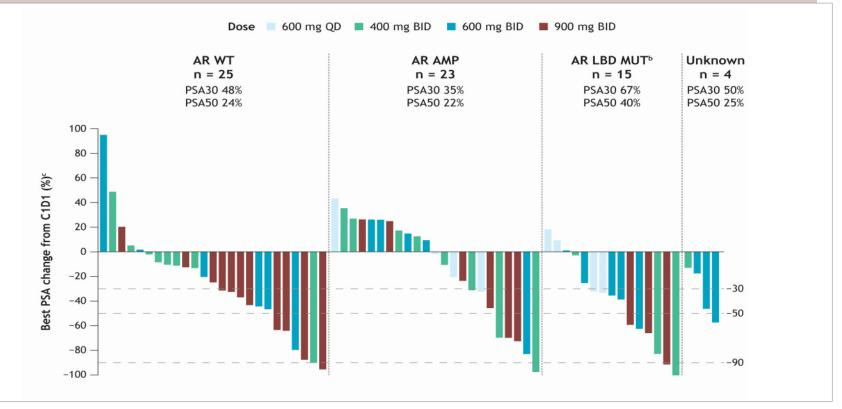
## AR LDD displayed efficacy across AR wildtype, amplification & mutant settings

#### PSA change from baseline by AR status and dose (Part B)<sup>a</sup>



Potentially paradigmshifting MoA

Promising clinical activity & ability to overcome resistance to ARPi, with best-in-class potential across AR status



Data cutoff: November 16, 2023; aOut of the 67 patients who were assessable, genomic data of cell-free DNA was analyzed for 64 patients ("Unknown": two patients failed the quality control, and two patients did not have their baseline plasma collected). bAR LBD mutations consisted of the following: L702H; T878A; H875Y; W742C; L702H + T878A; L702H + H875Y; W742C + T878A; and L702H + W742C + T878A. Confirmed PSA by AR status include AR WT, cPSA30 = 44%, cPSA50 = 24%; AR AMP, cPSA30 = 26%, cPSA50 = 22%; AR LBD MUT, cPSA30 = 33%, cPSA50 = 20%.

Abbreviations: AR WT (AR wild Type; AR AMP (AR Amplification); AR LBD MUT (AR Ligand Binding Mutation)



### AR LDD has shown signs of durable clinical benefit

Durable clinical benefit was observed for a substantial proportion of patients



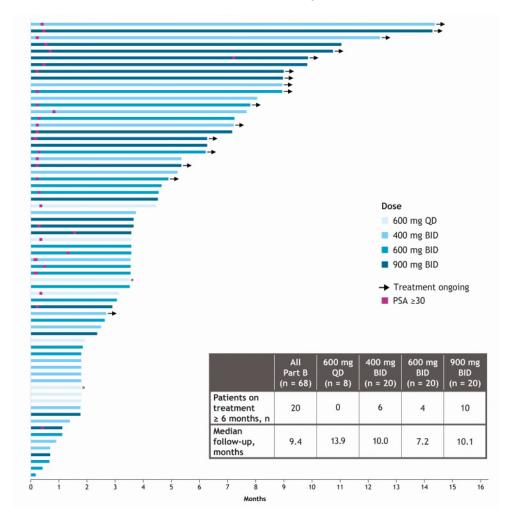
~50% of patients in the 900mg BID group still on treatment after 6 months



Median follow up for all patients in dose expansion (Part B) was ~9.4 months

Data cutoff: August 21st, 2023

Figure 5. Treatment duration for individual patients in Part B



<sup>&</sup>lt;sup>a</sup>Patients were intrapatient dose escalated after the decision was made to close enrollment in the 600 mg QD cohort for lack of durable efficacy

## Phase 1 data supports a well tolerated & manageable safety profile

### Safety Profile\* No Grade 4 treatment-related adverse events (TRAEs) & no discontinuations or death due to TRAEs Most common TRAEs were asymptomatic QTc prolongation, fatigue, & bradycardia Grade 3 QTc prolongation 000 resolved with dose interruption/ modification; highest incidence at 900mg BID

Treatment-Emergent Adverse Events (TEAE)						
	Part A, Dose escalation (n = 27)		Part B, Dose expansion (n = 68)		All patients (N = 95)	
TEAE, n (%) <sup>a</sup>	Any grade	Grade 3/4	Any grade	Grade 3/4	Any grade	Grade 3/4
Patients with ≥ 1 TEAE	26 (96)	8 (30)	65 (96)	24 (35)	91 (96)	32 (34)
QTc prolongation	7 (26)	2 (7)	32 (47)	6 (9)	39 (41)	8 (8)
Fatigue	7 (26)	0	24 (35)	3 (4)	31 (33)	3 (3)
Bradycardia <sup>b</sup>	5 (19)	0	23 (34)	0	28 (30)	0
Nausea	12 (44)	0	11 (16)	1 (1)	23 (24)	1 (1)
Anemia	6 (22)	3 (11)	12 (18)	5 (7)	18 (19)	8 (8)
Hypertension	2 (7)	0	14 (21)	5 (7)	16 (17)	5 (5)
Vomiting	7 (26)	0	7 (10)	1 (1)	14 (15)	1 (1)
Diarrhea	2 (7)	0	9 (13)	0	11 (12)	0
ALT increased	3 (11)	0	7 (10)	0	10 (11)	0
Back pain	1 (4)	0	9 (13)	1 (2)	10 (11)	1 (1)

<sup>\*</sup>Both (TEAE) and (TRAE) adverse events data were collected; Table shows TEAE as summarized in the ASCO GU poster

Data cutoff: August 21, 2023; aTable includes TEAEs that occurred in ≥ 10% of all patients. bCombined data from preferred terms bradycardia + sinus bradycardia ALT, alanine transaminase; DLT, dose limiting toxicity; MTD, maximum tolerated dose; QTc, heart-rate corrected QT interval



### AR LDD: Clinical development plan

#### **Current Status**











Ph 1 data across
AR subgroups
presented at
ASCO GU
January 2024

Discussion of pivotal study options with health authorities is ongoing

Continue dose
optimization to
enable
registrational
program

Consider expanding into earlier lines (e.g., hormone sensitive) & explore synergistic combinations

# Bristol Myers Squibb™

### Source & References

#### Poster

Rathkopf et.al. First-in-human phase 1 study of CC-94676, a first-in-class androgen receptor (AR) ligand-directed degrader (LDD), in patients (pts) with metastatic castration-resistant prostate cancer (mCRPC).// Abstract: 134, ASCO GU 2024

#### References

- 1. Chen Y, et al. Cell Death Dis 2022;13:632-642.
- 2. Hoang DT, et al. *Oncotarget* 2017;8:3724-3745.
- 3. Joseph JD, et al. *Cancer Discov* 2013;3:1020-1029.
- 4. Antonarakis ES, et al. *N Engl J Med* 2014;371:1028-1038.
- 5. Beretta GL, Zaffaroni N. *Front Chem* 2019;7:369.
- 6. PredicineCARETM. https://www.predicine.com/solutions-overview/care/. (Accessed December 18, 2023.)